

Split J-Box LED Downlight – 20W CCT Tunable

Description:

The innovative separable design of junction box and housing makes it more flexible. The split commercial downlight can fulfill a wide range of lighting needs. Easy-fit installation comes from adjustable spring-action housing clips. It is designed and engineered for new construction applications, which is suitable for commercial and public places and elegantly decorates the ambiance, such as shopping mall, hospital, airport, hotel lobby, etc.



Features:

- Material: Aluminum haze trim with white trim ring
- Mounting: Recessed
- Simple Installation with spring-action housing clips
- Integrated J-Box for direct wire eliminated recessed can
- Perfect and economic solution for new construction applications.



Applications:

Suitable for commercial and public places and elegantly decorates the ambiance, such as:

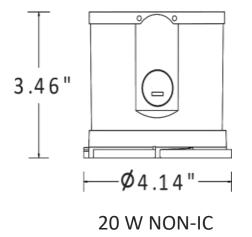
- Shopping malls
- Hospitals
- Airports
- Hotel lobbies



Technical Specifications:

Wattage	20W		
Input Voltage	120-347V AC		
Color Temperature	CCT Adjustable (3000K,3500K,4000K)		
Lumen Output	1500LM		
Trim Options	4",6",8",10"		
CRI	> 80		
Power Factor	> 0.9		
Dimming	0-10V		
IP Rating	IP20		
Lifespan	50,000 hours		
Warranty	5 years		

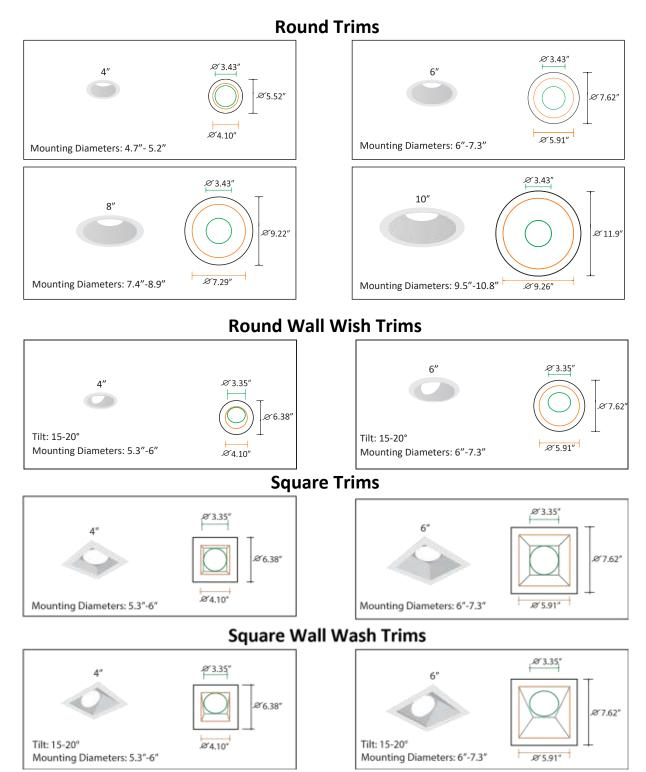
Dimensions:



Ordering Guide: Example: DWN-CPS-D20W-CCT				
Туре	Dimmable	Wattage	Color Temperature	
DWN-CPS	D 0-10V Dimmable	20W	CCT CCT Adjustable 3000K, 3500K,4000K	



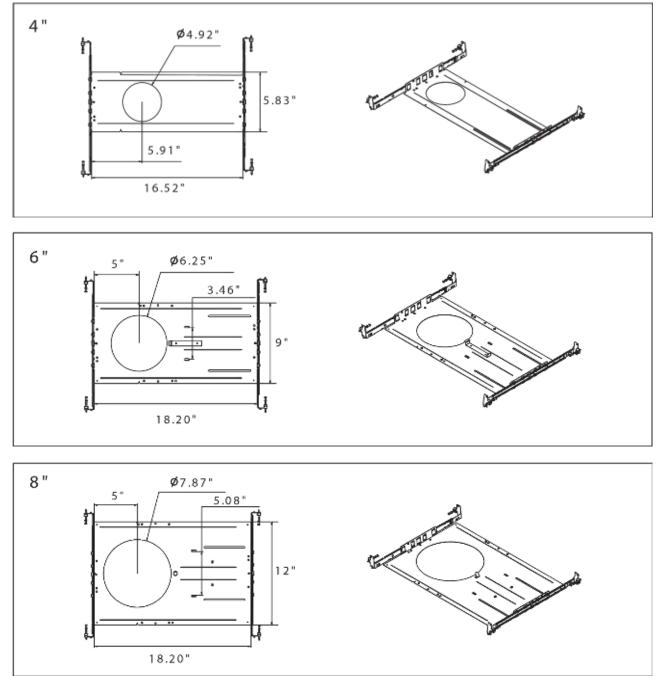
Trim Dimensions:





Ordering Guide: (A	Example: NUR-CP4-Trim-S			
Series	Туре		Shape	
NUR-CP	4-Trim 6-Trim 8-Trim 10-Trim	4" 6" 8" 10"	R S RWW SWW	Round Square Round Wall Wash Square Wall Wash

New Construction Rough-In Kits:





Ordering Guide: (Accessories For Frame Kits) Example: NUR-CP4-Frame					
Series	Туре	Frame			
NUR-CP	4 4" 6 6" 8 8"				